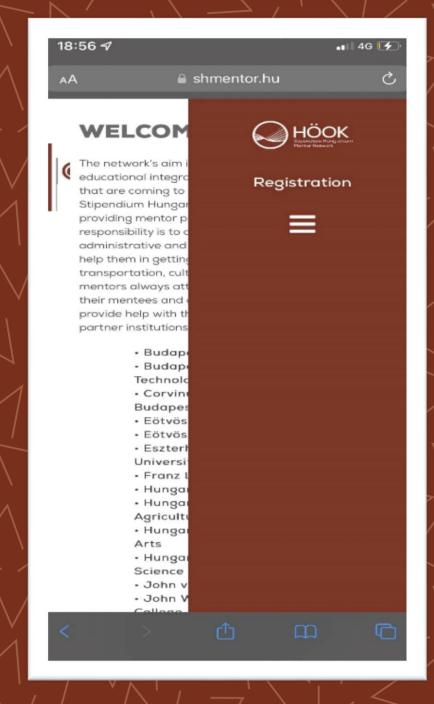




Step 1.

- Open the <u>www.shmentor.hu</u>
- Left side of the page click on the REGISTRATION button

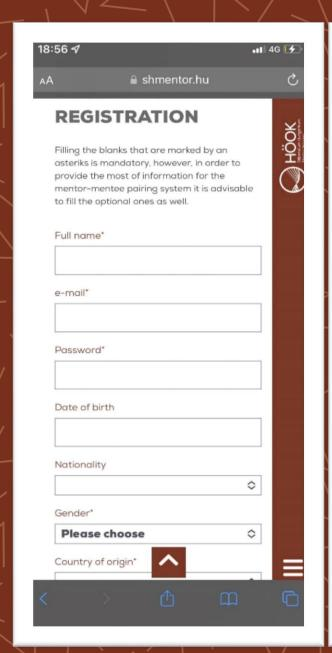




Step 2.

- Fill out the required fields (stars)
- Give a memorable password as you will need it later!

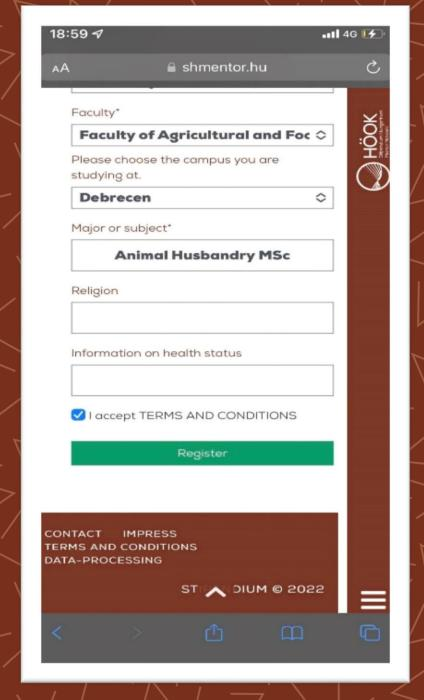




57 ⋪	••	•• 4G 🥳	
shmentor.hu		~	
		-	
Gender*		Ž	
Please choose	\$:0	
Country of origin*		Ō	
	\$		
Name of higher education institution*			
	0		
Faculty*			
racuity	٥		
	~		
Major or subject*			
Religion			
Information on health status			
O I accept TERMS AND CONDITIONS			
Register			
TACT IMPRESS			
MS AND CONDITIONS			

Step 3.

- Accept the terms and conditions
- Click on the REGISTER button

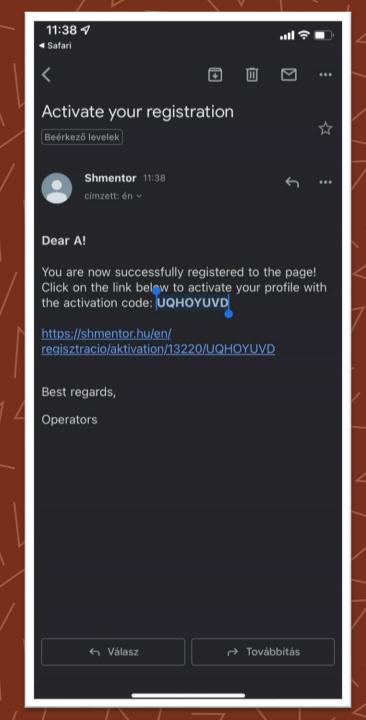




Step 4.

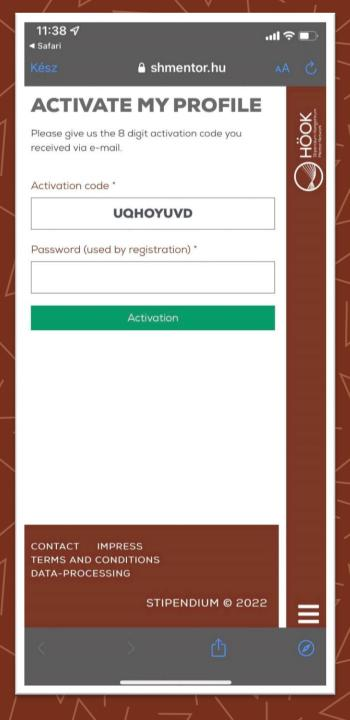
- After your registration you are receiving and activation email
- Check your SPAM FOLDER as well
- Copy the given code from the email
- Click on the webpage below to the activation code





Step 5.

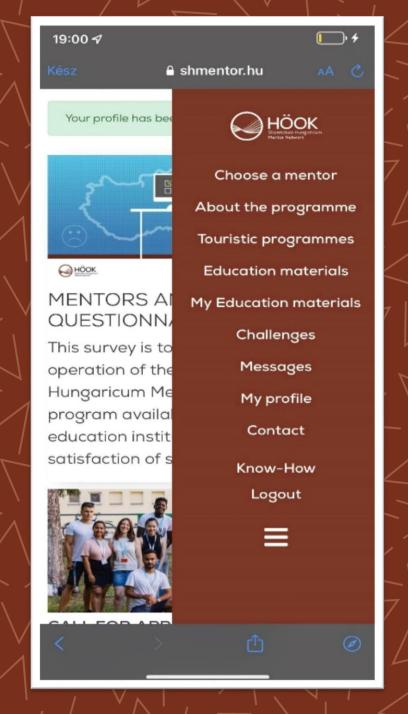
- Copy Paste your activation code
- Write your password used by the registration





Step 6.

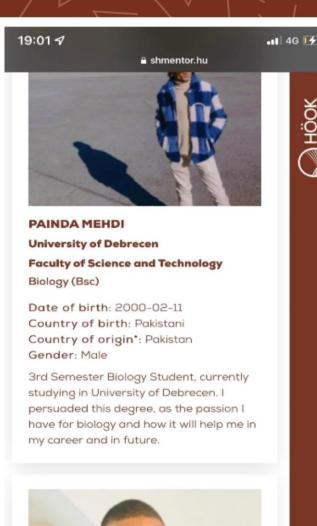
- Log in to the website
- Left side (laptop registration) or Right side (phone registration) click on the CHOOSE A MENTOR button





Step 7.

- Now you will able to see all of the MENTOR
 PAIR at your institution
- Pay attention to their MAJOR and FACULTY



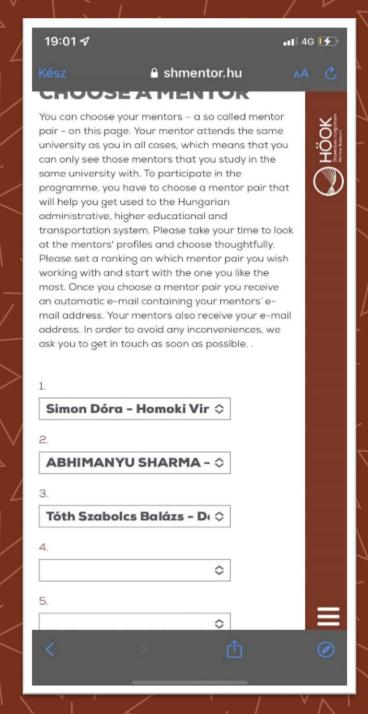


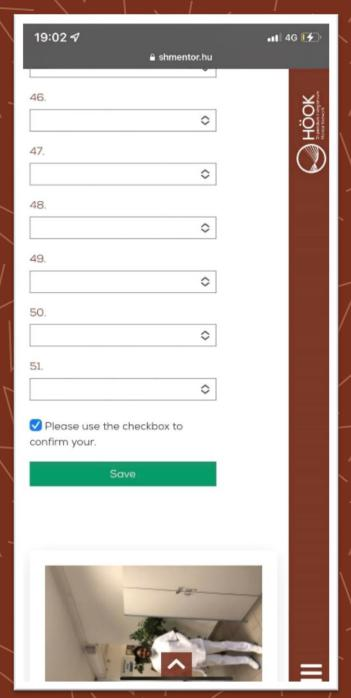


Step 8.

- Select at least 3 Mentor pairs of your choice
- Tick the "Please use the checkbox to confirm your."
- Click on the SAVE button







Step 9.

- Check your email account given while the registration
- Search for an email with "Information on your mentors" subject
- Get in contact with your mentors via email



